

Antarctica - Map D Sea Ice Presence Apr 01 to Apr 15 2007 - 2024 (269 days)

scale: 1/23,500,000

projection: Equal Area Azimuthal (-90°)

US National Ice Center 4/16/2024

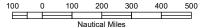
Data compiled from US National Ice Center daily sea ice analysis records

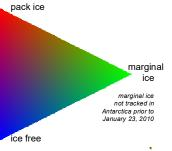


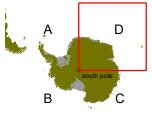
US National / Naval Ice Center

4251 Suitland Road NOAA Satellite Operations Facility Washington, DC 20395

tel. 301.817.3911 www.natice.noaa.gov







1/250,000,000

