

## Antarctica - Map D Sea Ice Presence Apr 16 to Apr 30 2025 (15 days)

scale: 1/23,500,000

projection: Equal Area Azimuthal (-90°)

US National Ice Center 5/1/2025

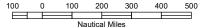
Data compiled from US National Ice Center daily sea ice analysis records




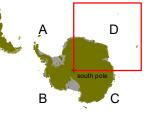
## **US National / Naval Ice Center**

4251 Suitland Road NOAA Satellite Operations Facility Washington, DC 20395

tel. 301.817.3911 www.natice.noaa.gov







1/250,000,000

